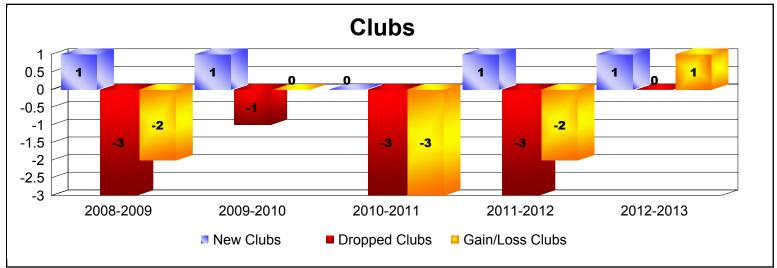
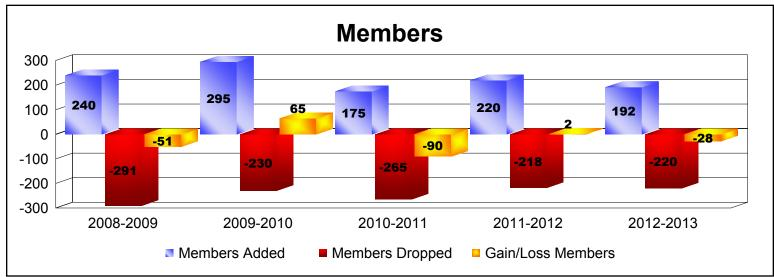
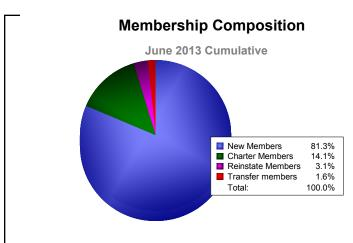
District LC 12

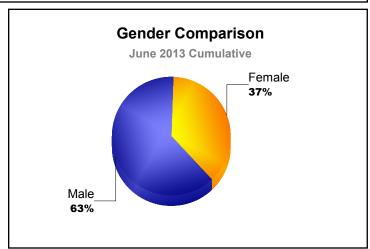
As of June 2013 Cumulative

Year	New Clubs	Dropped Clubs	Gain/ Loss Clubs	New Members	Charter Members	Reinstate Members	Transfer Members	Total Member Added	Total Members Dropped	Gain/ Loss Members
2008-2009	1	-3	-2	198	20	17	5	240	-291	-51
2009-2010	1	-1	0	211	35	46	3	295	-230	65
2010-2011	0	-3	-3	158	0	16	1	175	-265	-90
2011-2012	1	-3	-2	181	26	11	2	220	-218	2
2012-2013	1	0	1	156	27	6	3	192	-220	-28
Average	1	-2	-1	181	22	19	3	224	-245	-20









MBR0065 Page 1 of 1 9/12/2013 11:21:49AM